State of the Profession

Independent Educational Consulting December 2022

Mark Sklarow, CEO, IECA



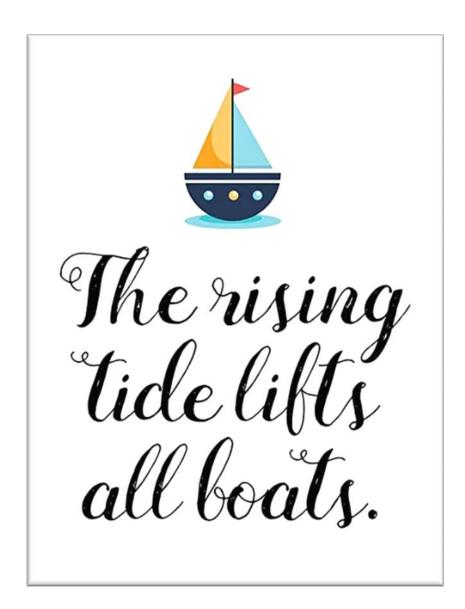


The data in this report is based on the largest and most expansive survey of IECs ever conducted

- Nearly 1,000 responses
- 53% were Professional members
- 47% were Associate members
- Approximately ¼ have 5 years or fewer as an IEC
- Approximately $\frac{1}{5}$ have 16 years or more as an IEC
- Approximately ½ have between 5 and 15 years working as an IEC







Growth

Students are more likely to seek IEC assistance than ever before

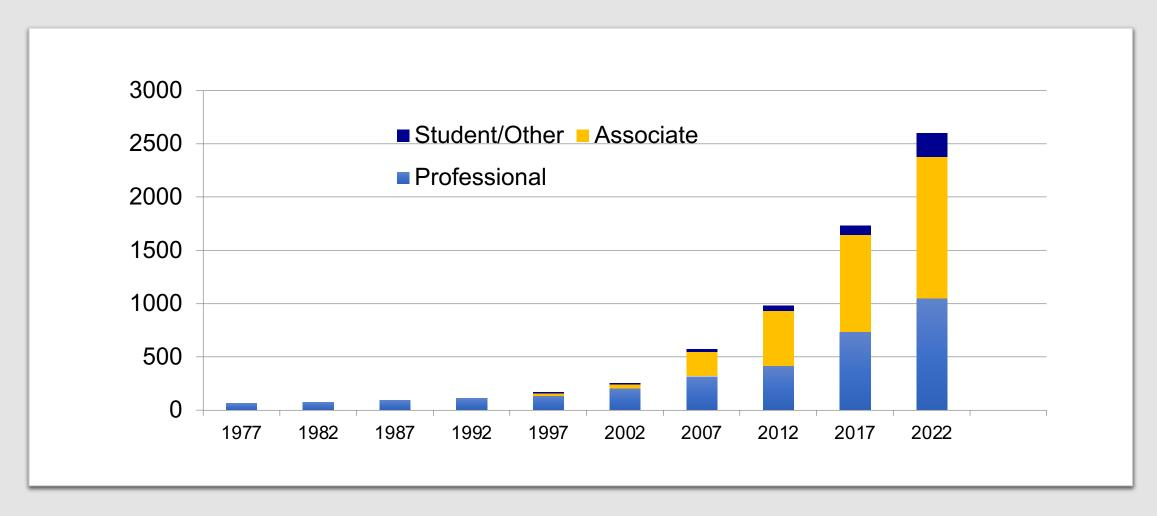
IECA members are busier than they have ever been

IECA members are turning away and/or referring potential clients more than ever

IECA members are more likely to be hiring support staff and additional IECs

IECA Membership Growth

August 20, 2022



IECA Members' Location

22% West Coast

20% Mid-Atlantic 16% Northeast 13% Southeast

12% Midwest

7% Southwest 3% Mountain West

7% Outside the USA

IECA Members Outside of USA

195 Members from 41 Countries

Ethiopia	Japan	Brazil	Belgium	Montenegro	Jordan
Morocco	Kazakhstan	Colombia	Cyprus	Netherlands	Lebanon
South Africa	Pakistan	Costa Rica	Denmark	Slovakia	Qatar
Australia	Singapore	Dominican Republic	France	Spain	United Arab Emirates
China	South Korea	Guatemala	Germany	Switzerland	Canada
Hong Kong	Taiwan	Panama	Greece	Turkey	Mexico
India	Vietnam	Trinidad & Tobago	Italy	United Kingdom	10 years ago 25 members from 11 countries

The Practice: New Clients This Year

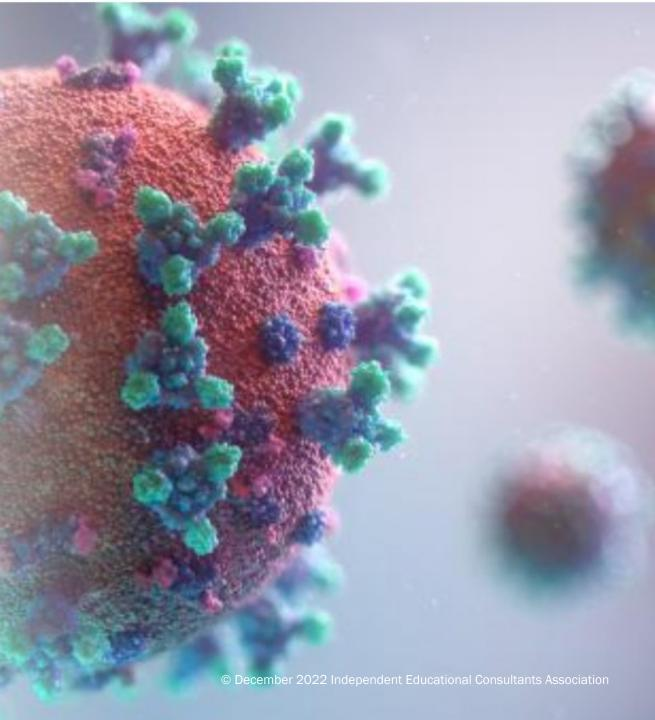
College IECs averaged 24 new clients this year

Grad IECs averaged 8 new clients this year School IECs averaged 19 new clients this year Therapeutic IECs averaged 25 new clients this year

22% of students, across specialties, have learning differences

Change in Client Numbers Compared to Pre-covid:

- 56% Significant Increase (Over 25%)
- 12% Moderate Increase (Under 25%)
- 21% No Change
- 7% Modest Decrease (Under 25%)
- 4% Significant Decrease (Over 25%)









Client Demographics

• 39% of clients are non-White versus 44% all college-going adolescents

 26% of families are wealthy/upper class

• 25% of families are middle, working or lower socio-economic class.




Client Meetings

We used to say 98% of all advising sessions were face-to-face.

In 2022:

- 6% of IECs say virtually ALL meetings are in-person
- 11% say MOST meetings are in person
- 11% say HALF of meetings are in person
- 14% Just some meetings are in person
- 58% virtually never see their clients in person

COVID has created a NEW NORMAL!



Where Client Meetings Take Place

35% of IECs have a Home Office 28% of IECs have an office outside the home


30% meet at IEC's home office

24% meet at IEC's business

• 15% meet in community

8% meet at client's home

23% meet at various locations



When are IECs Meeting with Clients?

	2022	2010
Late afternoons & evenings	84%	64%
Saturdays	46%	40%
Sundays	40%	23%
Weekend client calls/emails but no appointments	21%	25%

The Initial Client Meeting

79% Do not charge for an initial get-acquainted meeting

13% Charge, but roll initial fee into comprehensive plan, if contracted

8% Charge a fee for the initial meeting





How IECs Work

- 58% Work full-time as IEC
- 11% IEC is part of full-time work
- 24% Work part-time as IEC
- 7% Building up to full-time IEC

(70% of Professional members)

(8% of Professional members)

(20% of Professional members)

(2% of Professional members)

How IECs Spend Their Time

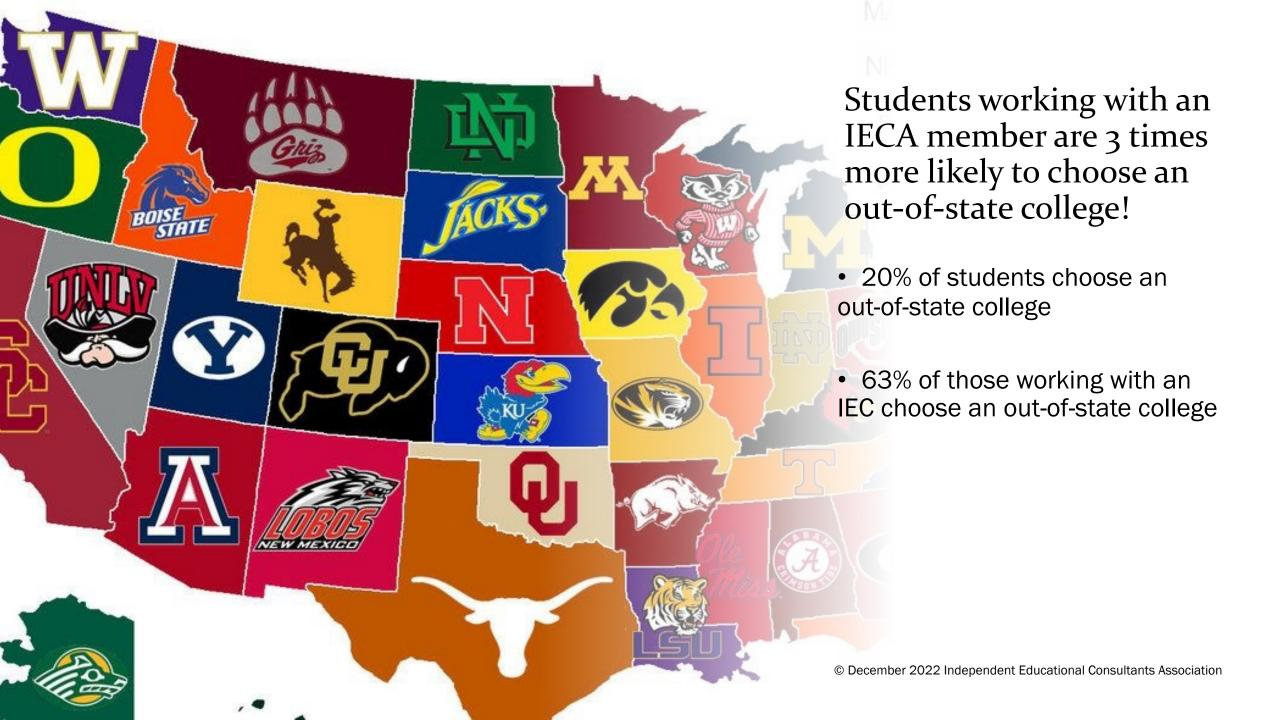
On Average

- 12% Campus Visits
- 26% Research
- 46% With students
- 16% On the business

Biggest Variance: Research!

- New IECs: 32%
- Under 10 years: 28%
- Experienced 24%
- Very Experienced: 20%





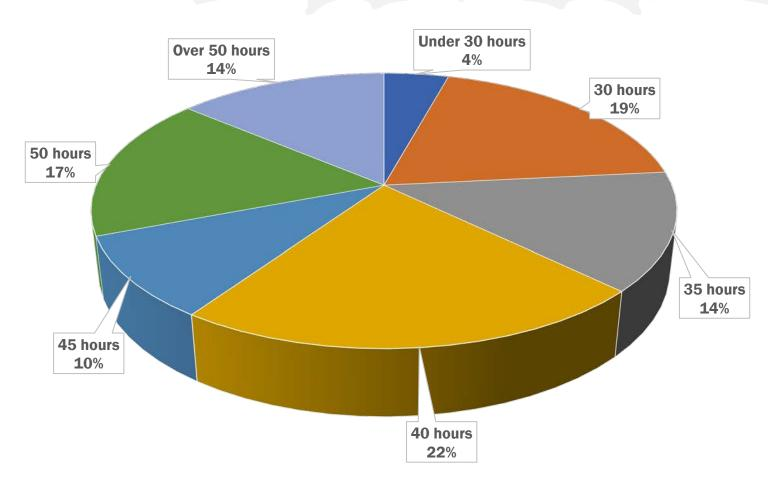


Students working with an IECA member are much more likely to attend a private college!

 Nationwide 16% of students attend private colleges/universities

• 57% of those working with an IEC attend private colleges/universities. (68% three years ago!)

What do IECs mean by 'Full-Time' Work?





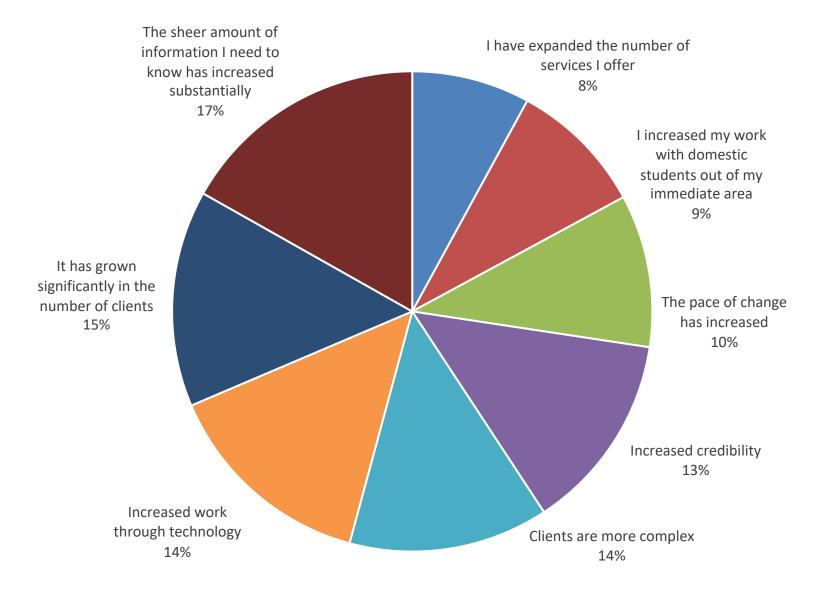
IECs	In-Person	Virtual	Total
College	8	20	28
Grad School	2	9	11
K-12 School	6	12	18
Therapeutic	13	18	31

Campus Visits

Average number of campus evaluative visits in 2021

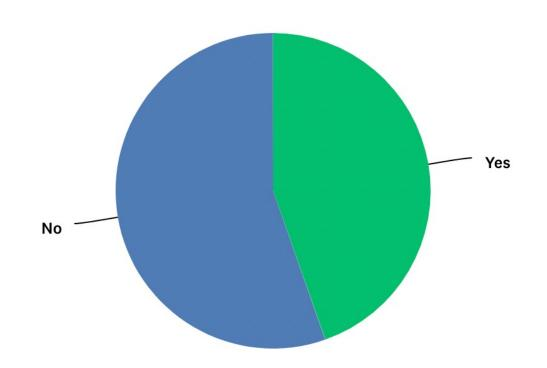
How Has the IEC Practice Changed?

How Has the IEC Practice Changed?





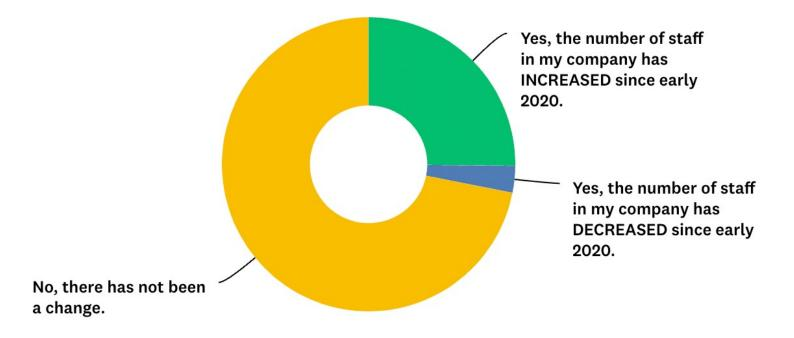
Most IECA members are 'solopreneurs' but that's changing rapidly



45% of IECA members have at least one other employee: partner, IEC, administrative staff, tutoring, etc. in their practice.

Five years ago, this was under one-third.

Eight times as many IECA members have increased staff as have decreased staff since COVID hit





IEC Fees

Based on historical data from January 2022

87% of IECA members offer a comprehensive package

77% offered less costly options, including:

- smaller plans
- hourly rates
- 'a la carte' services
- a sliding scale

79% offer pro bono help





Average Comprehensive Fees

Based on historical data, January 1, 2022; for an average of 2 years and 30+ hours of service

\$6,304	in College Consulting	
\$6,687	in Grad School Consulting	
\$6,348	in School Consulting	
\$7,566	in Therapeutic Consulting	
about 25% Higher for International Consulting		
about 10	% Higher New England & Urban Areas	

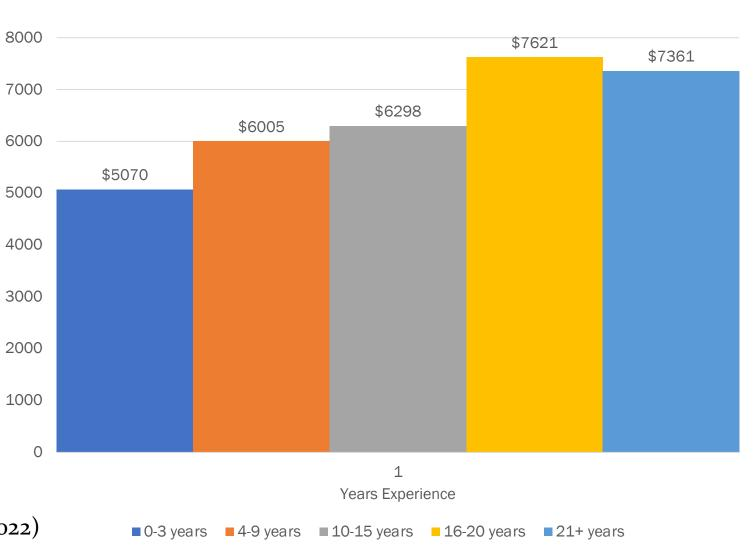
Average comprehensive fees by region

(Based on historical data from January 2022)

Average Fee	Region
\$7,125	New England
\$6,202	Mid-Atlantic
\$5,560	Southeast
\$5,831	Midwest
\$4,618	Mountain West
\$5,829	Southwest
\$5,335	West Coast
\$8,216	Overseas (Asia, Europe, Mideast, Pacific Rim, Africa)
\$4,364	Non-USA Americas (Canada, Mexico, South America)

Comprehensive Fees

Average College Fees by Experience:



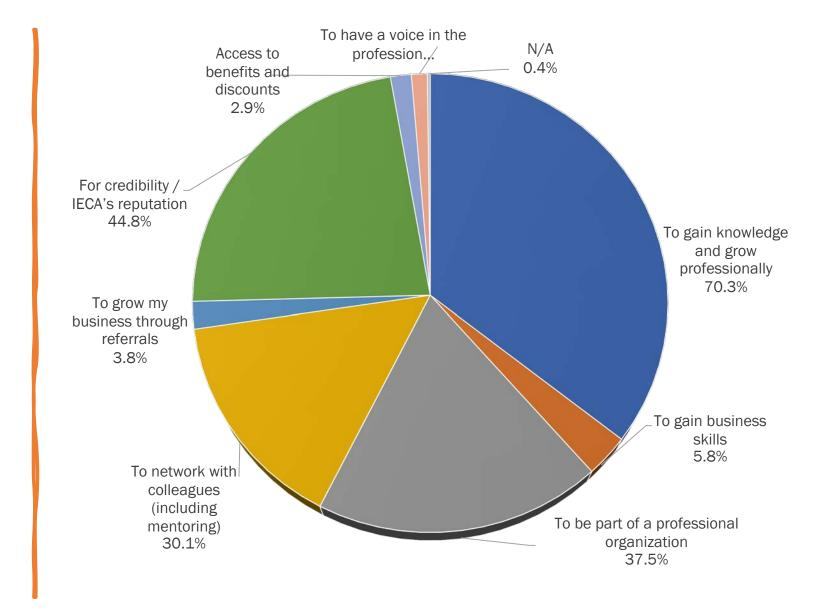
(Based on historical data from January 2022)

9000

Most IECs are doing well, even in uncertain economic times

Experience	Profit	Loss	Broke Even
3 Years or Less	73%	15%	12%
4–9 Years	89%	5%	6%
10-15 Years	94%	1%	5%
16–20 Years	94%	4%	2%
21+ Years	86%	7%	7%

Reasons for Joining IECA





For more information, contact Sarah Brachman, IECA's Director of Communications:

Sarah@IECAonline.com • 703-591-4850